# DATA BRIEF

Demographic Characteristics of Older Adults in Virginia PSA 19



Population



Projections



Gender, Race, & Hispanic Origin



February 2024

Marital Status & Living Arrangement



Language



Educational Attainment



Poverty & Economic Status

Disability & Health



Weldon Cooper Center for Public Service

### CONTACT

#### DATA BRIEF

Demographic Characteristics of Older Adults in Virginia PSA 19



Weldon Cooper Center for Public Service Demographics Research Group For questions and additional data services, contact **Sol Baik** (sbaik@virginia.edu)

## DATA SOURCES

<sup>1</sup> U.S. Census Bureau. (2023). Population Estimates Program Special Tabulation 2020. Retrieved from <u>https://agid.acl.gov/release.html</u>

<sup>2</sup> University of Virginia Weldon Cooper Center for Public Service. (2022). Virginia Population Projections. Retrieved from <u>https://coopercenter.org/virginia-population-projections</u>

<sup>3</sup> U.S. Census Bureau. (2023). American Community Survey (ACS) 5-year Estimates Special Tabulation on Aging and Disability 2016-2020. Retrieved from <u>https://agid.acl.gov/release.html</u>

<sup>4</sup> U.S. Census Bureau. (2022). American Community Survey (ACS) 5-year Estimates 2016-2020. Retrieved from <a href="https://data.census.gov/">https://data.census.gov/</a>

### POPULATION



#### 7 8 9 6 16 10 17-18 15 5 11 14 2 4 21 19 3 L 12 20 13



**DATA BRIEF** 

Characteristics of

Demographic

Older Adults in Virginia PSA 19

Weldon Cooper Center for Public Service Demographics Research Group Planning and Service Area 19 (PSA) includes **Dinwiddie County, Greensville County, Prince George County, Surry County, Sussex County, Colonial Heights City, Emporia City, Hopewell City, and Petersburg City**. As of 2020, there were **42,109 Virginians** aged **60+**, accounting for **23.4% of the** total population in PSA 19.<sup>1</sup>

#### POPULATION PROJECTIONS

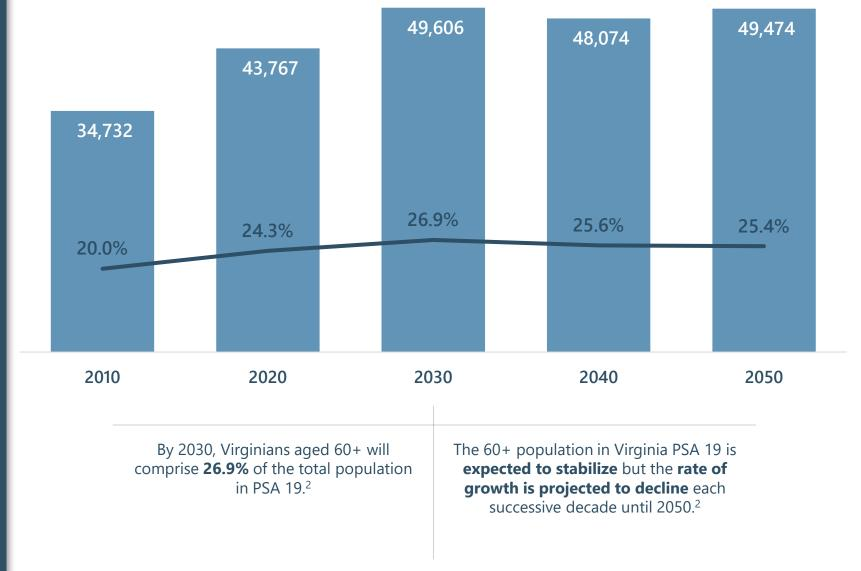


#### DATA BRIEF

Demographic Characteristics of Older Adults in Virginia PSA 19

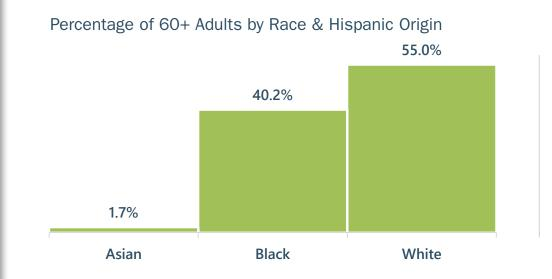
> NIVERSITY VIRGINIA

Weldon Cooper Center for Public Service Demographics Research Group



#### GENDER, RACE, & HISPANIC ORIGIN





### **55.3%** of 60+ Virginians in PSA 19 were **women** and **44.7% men**.<sup>1</sup>

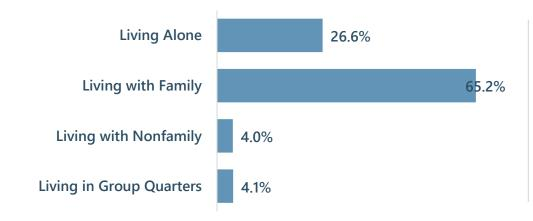
Among 60+ Virginians in PSA 19, **1.9%** were **Hispanic**.<sup>1</sup>

Other non-Hispanic racial groups consisted of less than 2%.<sup>1</sup>

#### MARITAL STATUS & LIVING ARRANGEMENT



#### 60+ Adults by Living Arrangement



### **26.6%** of 60+ Virginians in PSA 19 **lived alone**.<sup>3</sup>

**50%** of 60+ Virginians in PSA 19 were married or partnered, followed by **21.3%** widowed, **15.4%** divorced, **8.3%** never married/single, and **5%** separated.<sup>3</sup>

#### DATA BRIEF

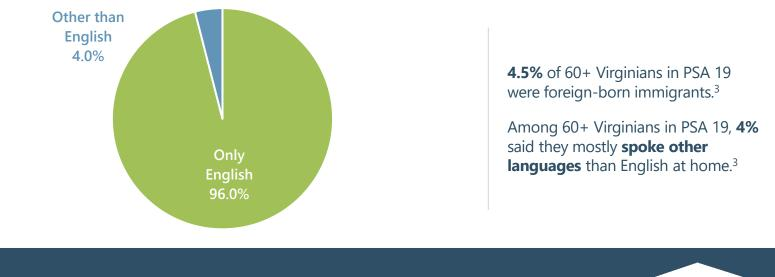
Demographic Characteristics of Older Adults in Virginia PSA 19



Weldon Cooper Center for Public Service Demographics Research Group

#### LANGUAGE SPOKEN AT HOME

60+ Adults by Language Spoken Most at Home



### EDUCATIONAL ATTAINMENT





DATA BRIEF

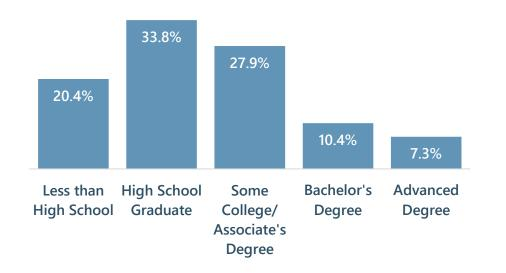
Characteristics of

Demographic

Older Adults in

Virginia PSA 19

Weldon Cooper Center for Public Service Demographics Research Group



**20.4%** of 60+ Virginians in PSA 19 had less than a high school education.<sup>3</sup>

**7.3%** of 60+ Virginians in PSA 19 had graduate or professional degrees.<sup>3</sup>

#### **POVERTY & ECONOMIC STATUS**



#### DATA BRIEF

Demographic Characteristics of Older Adults in Virginia PSA 19



**10%** of 60+ Virginians in PSA 19 were **in poverty**.<sup>3</sup>

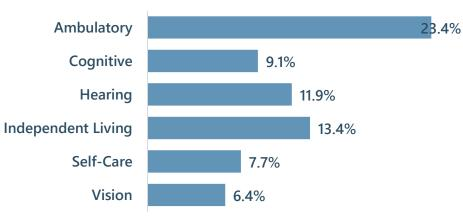
**12.5%** of households in PSA 19 with 60+ older adults **received food stamps or SNAP**.<sup>4</sup>



**24%** of 60+ householders in PSA 19 **rented** their houses.<sup>4</sup>

# DISABILITY & HEALTH





**34.3%** of 60+ Virginians in PSA 19 had a **disability** and **18.5%** had **two or more types of disabilities** .<sup>3</sup>

Among those with a disability in PSA 19, **2.2%** had **no health insurance coverage**.<sup>3</sup>



Weldon Cooper Center for Public Service Demographics Research Group